
IPD-OT Task Flows v1.0


Version: IPD-OT Task Flows v2.0.graffle

<%#PageNumber#%>

Legend



Document History



NURSE'S WORK Allocation of the Patient to a

Table of Contents		assignment of the patient
	Page	Check vitals and fill nurses record f
		Fill the in patient medical record for
I.0 Nurse's Sub Module	4 10	Follow doctor's order form [mostly a
2.0 Doctor's Sub Module		add 'Administered this'] & administe
		Fill medication sheet

Allocation of the Patient to a bed in the ward, followed by the doctor's

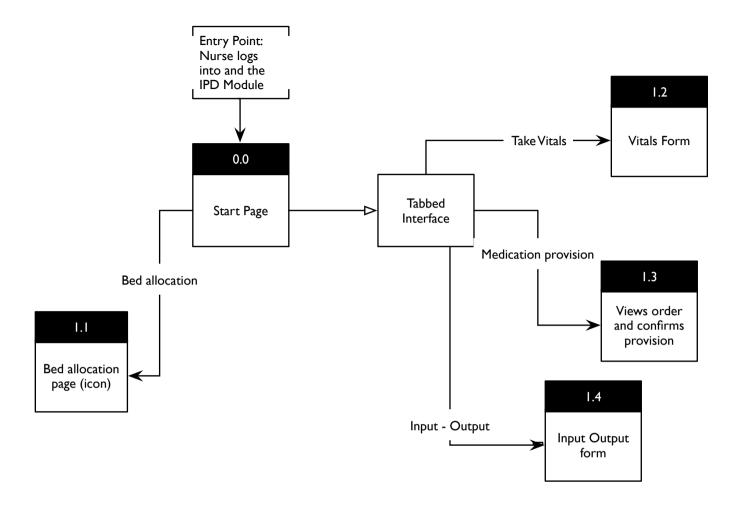
d form

form

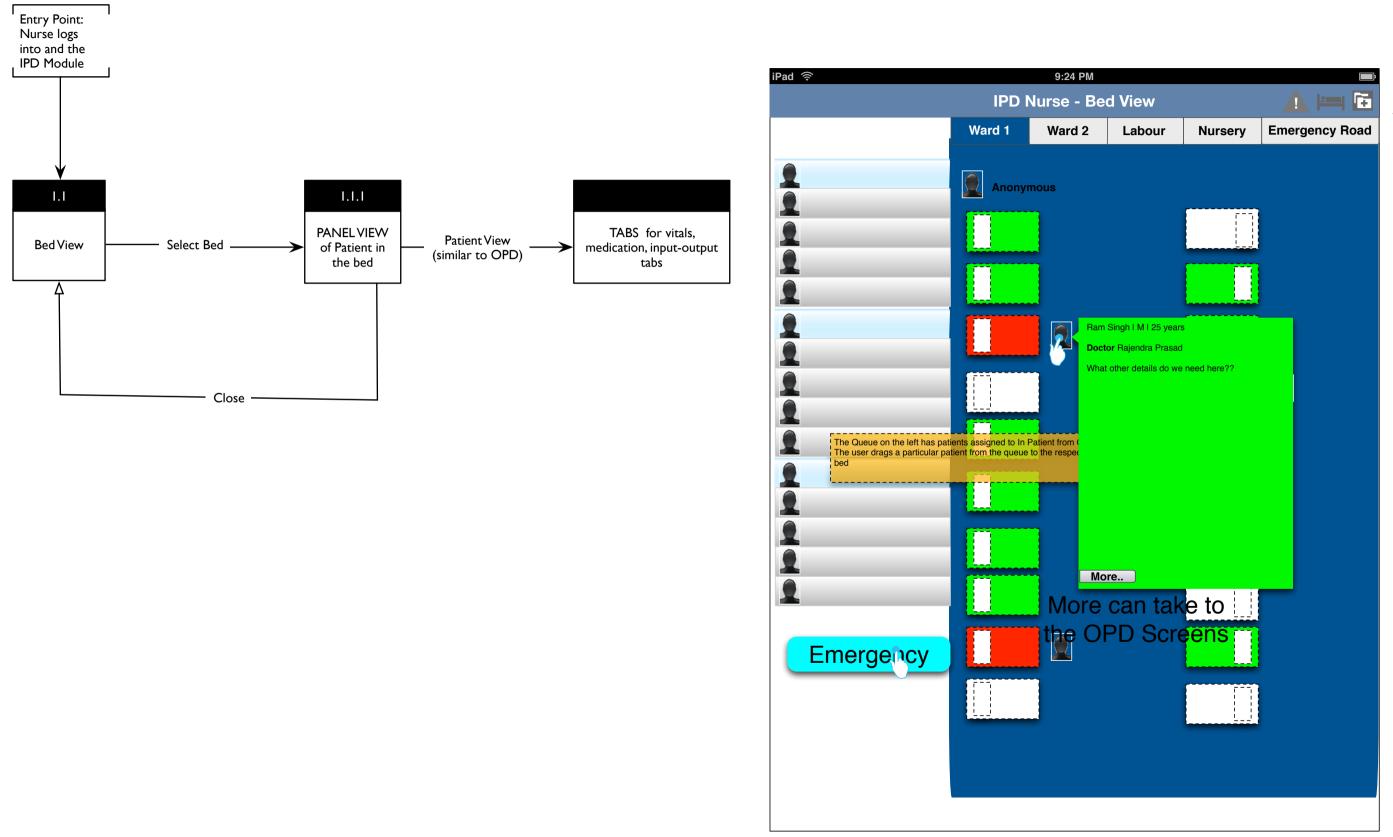
y a view that would have provisions to ster Medication

Fill input & output for (every 12 hrly or as ordered by the doctor)

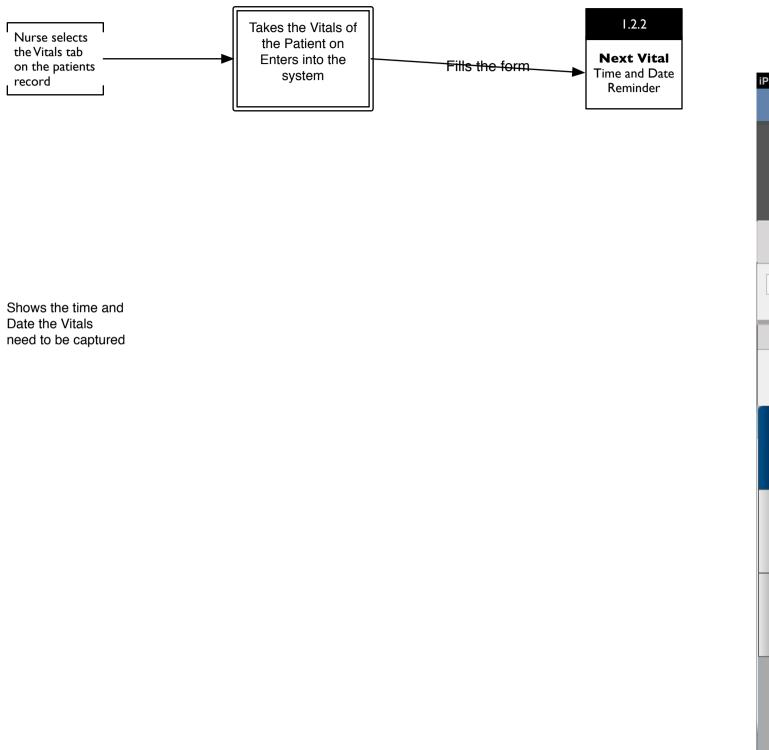
1.0 Assign Patient to the ward Flow



Vitals, Input Out Put form, Viewing Medication orders should be tabs as in OPD

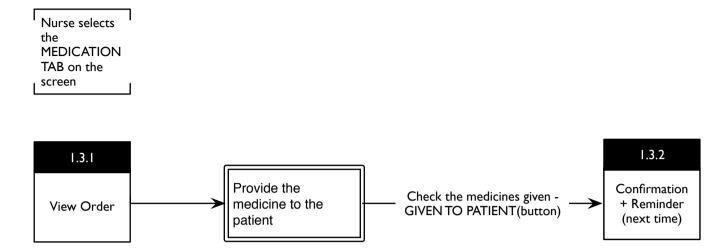


Navigation to Alerts Bed View Search Patients



Pad 🤇		9:24 PM		
Ľ	Firstname Lastname whereheisfrom, age 45 ID: 45341		Doctor Amarnath	
Hei	pht Weight BMI Blood Presure	Pulse Respiratory Rate	Temperature Oxygen Temperature	
5'8''	cm 70kg 20 110/65	72 12	38 30 Nurse Bhatia 9:34 am	
Chie	f Complaint	Additional factors		
Tap to open keypad Tap to open keypad				
ut Vitals	BLOOD PRESSURE PULSE	MORNING at 6 am		Indicates the time to add the vitals; Red - failed to
Input Output	RESPIRATORY			collect it at time
Medication	TEMPERATURE OXYGEN TEMPERATURE			
		Next Today 6 PM		
	Done			

I.3 Medication Orders



The Nurse uses the MEDICATION tab to provide the medicines ordered by the doctor to the patient; If the nurse misses out administration of a particular medicine it is highlighted with color red.

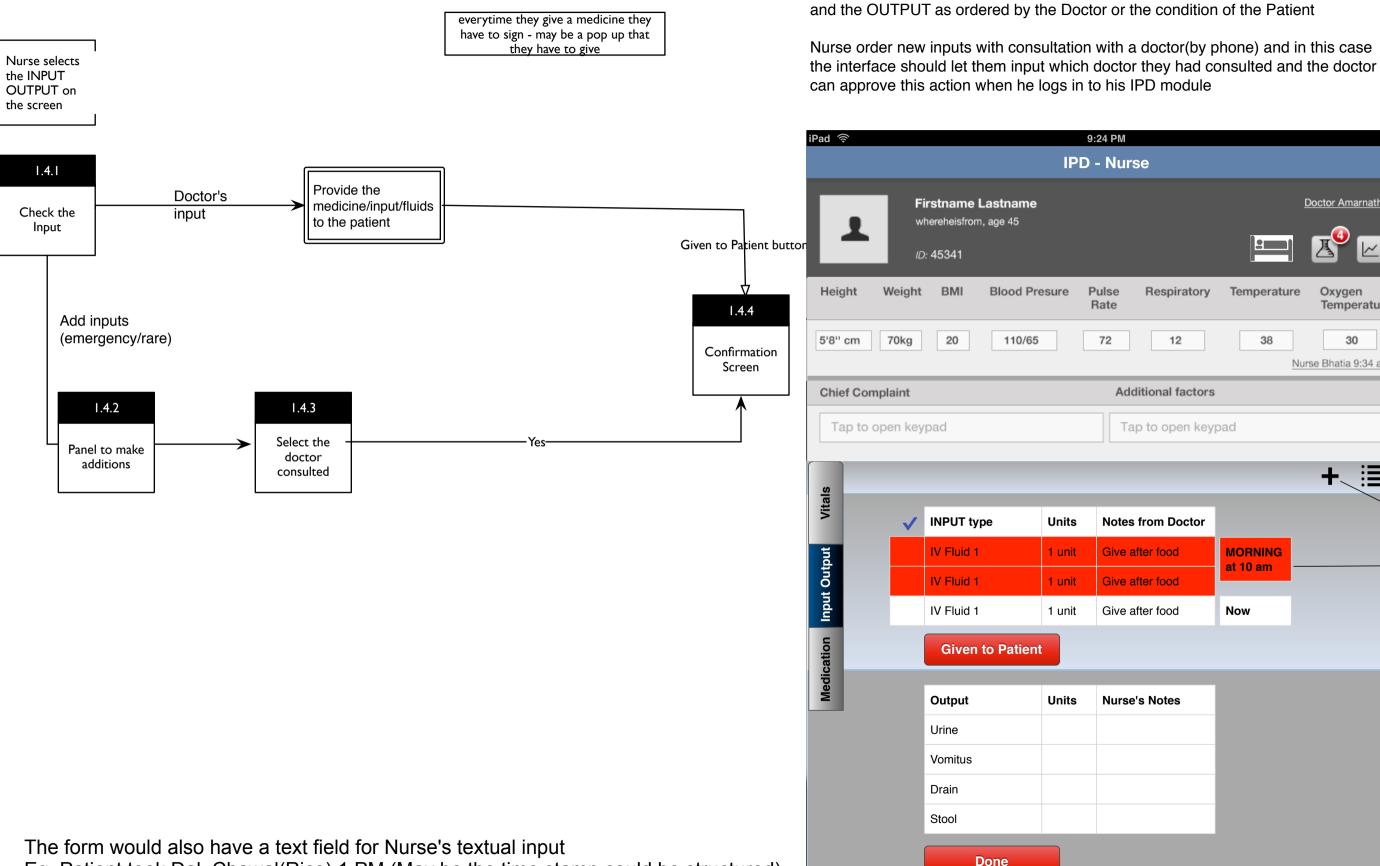
The Nurse can also order Medicines after consulting the Doctor(via phone) which the particular doctor approves the next day when he logs into his IPD module.

Pad 🤅	>			9:2	4 PM
				IPD -	Nurse
	1	w	i rstname Lastname hereheisfrom, age 45 :: 45341		
Heig	ht V	/eight	BMI Blood Pr		lse Respira
5'8'' (cm 7	70kg	20 110/65		72 12
Chie	f Compl	aint			Additional fa
Та	p to ope	en key	pad		Tap to ope
s					
Vitals		~	Name of the Medicine	Dosage	Notes from D
utput			Medicine 1	300 mg	Give after food
Medication Input Output			Medicine 2	200 mg	Give after food
<u>د</u>			Medicine 3	500 mg	Give after food
icatio			Give after food	600 mg	1
Med			Medicine 5	100 mg	Give after food
			Medicine 6	50 mg	Give after food
			Medicine 7	10 mg	Give after food
		Giv	ven to Patient		

Vitals, Input Out Put form, Viewing Medication orders should be tabs as in OPD

		— •	
		Doctor Amarnath	
		20	
atory	Temperature	Oxygen Temperature	
2	38 Nu	30 Irse Bhatia 9:34 am	
actors			
en keyp	ad		
		+_:=-	─────⊳ View of all the drugs
			administered
Ooctor			adding new medicines
d	MORNING at 10 am		
d			
d	Now		Items in Red Indicates the Nurse has missed this administration
d	EVENING 3 PM		
d	5 F 101		
d			





Eq. Patient took Dal, Chawal(Rice) 1 PM (May be the time stamp could be structured)

This interface tells the Nurse the various INPUTS to be administered to the patient;

		Ē	
		Doctor Amarnath	
		⊉ ₪	
piratory	Temperature	Oxygen Temperature	
12	38 N	30 urse Bhatia 9:34 am	
I factors			
pen keyp	bad		
		+	List View of the Input
Doctor			
od	MORNING		Add new Input
od	at 10 am –		
od	Now		
			Items in Red indicates the Nurse has missed this administration
es			
			This form will be filled by the Nurs

Doctor's Module

Allocation of the Patient to a bed in the ward, followed by the doctor's assignment of the patient

Check vitals and fill nurses record form

Fill the in patient medical record form

Follow doctor's order form [mostly a view that would have provisions to add 'Administered this'] & administer Medication

Fill medication sheet

Fill input & output for (every 12 hrly or as ordered by the doctor)

Vitals, Input Out Put form, Viewing Medication orders should be tabs as in OPD

